

KS400M-SH

Monocrystalline Shingled

BLACK FRAME, WHITE BACKSHEET

Output: 400 W



SHINGLED CELLS TECHNOLOGY

Innovative technology allows more cells fit on standard-sized module and avoids the influence of bus bar shadowing



REDUCED RESISTANCE

Shingled modules reduce resistance and decrease impedance increasing power



MORE POWER WITH STANDARD SIZE

High efficiency of the product allows for more effective use of available area for solar installation



OPTIMIZED INSTALLATION COSTS

Higher energy production combined with standard size decreases costs of transportation and reduces BOS



POLISH BRAND POLISH GUARANTOR

designed with the expertise of the largest Polish PV distributor



RELIABILITY

25-year product performance warranty

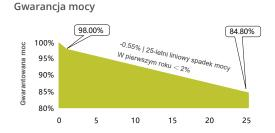
25-year linear warranty



HIGHEST QUALITY FAVOURABLE PRICE

Quality Control at each stage of production

HIGH PERFORMANCE FOR MANY YEARS





Electrical Characteristics at Standard Test Conditions (STC)		
Module Type	KS400M-SH	
Maximum Power Pm [Wp]	400	
Open-Circuit Voltage Voc [V]	49.5	
Short-Circuit Current Isc [A]	10.12	
Maximum Power Voltage Vm [V]	41	
Maximum Power Current Im [A]	9.76	
Module Efficiency η [%]	21.3	

Electrical Characteristics at Nominal Module Operating Temperature (NMOT)		
Maximum Power Pm [Wp]	301	
Open-Circuit Voltage Voc [V]	47.2	
Short-Circuit Current Isc [A]	8.15	
Maximum Power Voltage Vm [V]	39.1	
Maximum Power Current Im [A]	7.71	

Note

- 1. Standard Test Conditions [STC]: irradiance 1000 W/m²; AM 1.5; ambient temperature 25°C according to EN 60904-3;
- 2. Nominal Module Operating Temperature (NMOT): Irradiance 800W/ m²; wind speed 1m/s, ambient temperature 20°C;
- 3. Tolerance of Pm: 0~+5W, Measuring uncertainty of power: ±3%. Performance deviation of Voc [V], Isc [A], Vm [V] and Im [A]: ±3%.

0.04%/°C

-0.34%/°C

Maximum Ratings Parameter	
Max. System Voltage	DC 1500(IEC)
Max. Fuse Rated Current [A]	20
Max.Surface Load Capacity [Pa]	5 400
Max. Rear Load Capacity [Pa]	2 400
Operating Temperature [°C]	– 40 to + 85
Withstanding Hail	Max. diameter of 25mm with impact

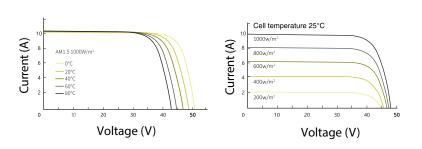
man mean zeala ealparenty [. a.]	2 .00
Operating Temperature [°C]	– 40 to + 85
Withstanding Hail	Max. diameter of 25mm with impact speed of 23m/s
Temperature Characteristics	
Temperature Coefficient of Voc	-0.27%/°C

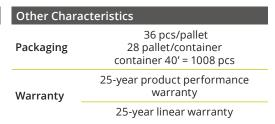
Mechanical Parameters	
Dimensions	1646×1140×30 (L×W×H)
Weight	19kg
Encapsulation	White toughened safety glass 3.2mm
Lamination	EVA (Ethylene-Vinyl-Acetate)
Cells	Monocrystalline shingled PERC
Backsheet	White composite film
Frame	Black anodized aluminum profile
Junction Box	IP68, two diodes
Cable	1m
Connector	MC4 equivalent

I-V Curves

Temperature Coefficient of Isc

Temperature Coefficient of Pm





Dimensions

Unit: mm

